

AMES35-277NZ







The AMES35-277NZ is an enclosed AC/DC converter that offers much greater cost effectiveness due to material normalization and production automation also leading to improved reliability and performance. Offering a wide input voltage range of 85-305VAC and an output voltage range from 5-24V, this series will offer many benefits to your new system design.

This new series offers great operating temperatures, from -30°C to 70°C and also features an isolation of 4000VAC for improved reliability and system safety. Furthermore, a high MTBF of 300,000h, output short circuit protection (OSCP), output over-current protection (OCP) and an output over-voltage protection (OVP) come standard with the series.

The AMES35-277NZ is suitable for street lighting controls, grid power, instrumentation, industrial controls, communication and civil applications.

Features



- Universal Input: 85 305VAC/120 430VDC
- Operating Temp: -30 °C to +70 °C
- High isolation voltage: Up to 4000VAC
- Low ripple & noise: Up to 80mV(p-p) typ.
- Output short circuit, over-current, over-voltage protection
- Regulated Output

RoHS



Training



Product Training Video (click to open)

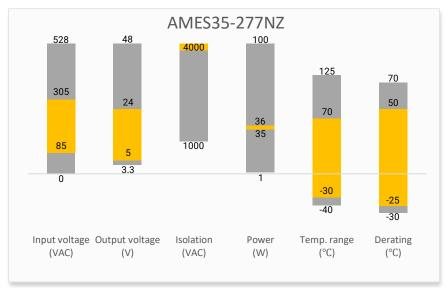


Coming Soon!

Application Notes

Summary





Applications









Power Grid

Industrial

Telecom

Instrumentation



Models & Specifications



Single Output								
Model	Input Voltage (VAC/Hz)	Input Voltage (VDC)	Max Output Wattage (W)	VOITAGE	Output Voltage Adjustable Range (V)	Output Current max (A)	Maximum capacitive load (μF)	Efficiency @230VAC Typ. (%)
AMES35-5S277NZ	85-305/47-63	120-430	35	5	4.5-5.5	7	8000	81
AMES35-12S277NZ	85-305/47-63	120-430	36	12	10.2-13.8	3	1500	85
AMES35-15S277NZ	85-305/47-63	120-430	36	15	13.5-18	2.4	1000	86
AMES35-24S277NZ	85-305/47-63	120-430	36	24	21.6-28.8	1.5	750	87

Note: Use suffix "-P" for terminal with protective cover (ex. AMES35-5S277NZ-P is terminal with protective cover version) and suffix "-Q" for conformal coating (ex. AMES35-5S277NZ-Q is conformal coating version).

Input Specifications					
Parameters	Conditions	Typical	Maximum	Units	
In mark converses	115VAC		0.8	А	
Input current	230VAC		0.6	А	
In much commont	cold start, 115VAC	30		Α	
Inrush current	cold start, 230VAC	50		Α	
Leakage current	277VAC		0.75	mA	

Output Specifications					
Parameters	Conditions	Typical	Maximum	Units	
Voltage essurant	Full load range, 5V output	±2		%	
Voltage accuracy	Full load range, Others	±1		%	
Line regulation	Rated load	±0.5		%	
	0-100% load, 5V output	±1		%	
Load regulation	0-100% load, Others	±0.5		%	
	5V output	80		mV p-p	
Ripple & Noise*	12V,15V output	120		mV p-p	
	24V output	150		mV p-p	
Hold up time	115VAC	8		ms	
Hold up tillle	230VAC	30		ms	

^{*} Ripple and Noise are measured at 20MHz bandwidth. Please refer to the application note for specific details. Measured with 47μF electrolytic capacitor and 0.1μF ceramic capacitor.

Isolation Specifications					
Parameters Conditions Typical		Rated	Units		
Tested I/O voltage 60 sec, leakage current < 10mA			4000	VAC	
Tested Input to GND voltage	60 sec, leakage current < 10mA		2000	VAC	
Tested Output to GND voltage	60 sec, leakage current < 10mA		1250	VAC	
Resistance (I/O, I/O to GND)	500VDC		100	ΜΩ	





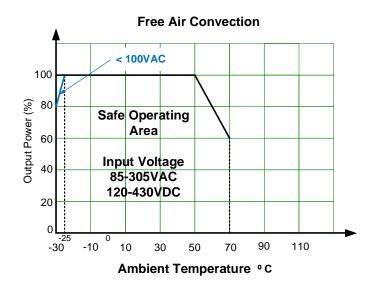
Parameters	Conditions	Typical	Maximum	Units	
raiailieteis	Conditions	Турісаі	IVIAAIIIIUIII	Offics	
Safety class	Class I				
Switching Frequency		65		KHz	
Over Current protection	230VAC, Rated load, Normal or high temperature, Auto recovery	≥ 110	200	% of lout	
Over Current protection	230VAC, Rated load, Low temperature, Auto recovery	≥ 110		% of lout	
	5V output, Hiccup, Auto recovery		6.3	VDC	
Over voltage protection	12V output, Hiccup, Auto recovery		16.2	VDC	
Over voltage protection	15V output, Hiccup, Auto recovery		21.75	VDC	
	24V output, Hiccup, Auto recovery		33.6	VDC	
Short circuit protection	Hiccup, Continuous, Auto recovery, Rec	overy time < 5	sec		
Operating temperature	See derating graph	-30 to +70		°C	
Storage temperature		-40 to +85		°C	
Power consumption			0.3	W	
	-30 °C to -25 °C, 85VAC ~ 100VAC	5		%/°C	
Power derating	50 °C to 70 °C	2		%/°C	
rower derating	85VAC ~ 100VAC	1.33		% / VAC	
	277VAC ~ 305VAC	0.71		% / VAC	
Temperature coefficient		±0.03		%/°C	
Cooling	Free air convection				
Humidity	Operating, Non-condensing	> 20	90	% RH	
Hamiliarcy	Storage, Non-condensing		95	% RH	
Case material	Metal (1100 Aluminum, SGCC)				
Weight		170		g	
Dimensions (L x W x H)	3.90 x 3.23 x 1.18inch (99.0 x 82.0 x 30.0mm)				
MTBF > 300 000 hrs (MIL-HDBK -217F, t=+25°C)					

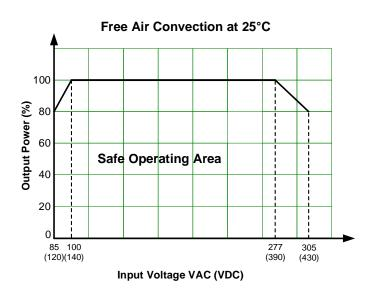
Safety Specifications		ns	
	Parameters		
	Agency approval	N62368-1	

Agency approval	EN62368-1			
	Information technology Equipment	Design to meet IEC/UL 62368-1, EN60335, EN61558, GB4943		
	EMC - Conducted and radiated emission	CISPR32 / EN55032, class B		
	Harmonic current	IEC 61000-3-2 Class A		
	Electrostatic Discharge Immunity	IEC 61000-4-2 Contact ±6KV / Air ±8KV, Criteria A		
Standards	RF, Electromagnetic Field Immunity	IEC 61000-4-3 10V/m, Criteria A		
	Electrical Fast Transient/Burst Immunity	IEC 61000-4-4 ±2KV, Criteria A		
	Surge Immunity	IEC 61000-4-5 L-L ±2KV/L-G ±4KV, Criteria A		
	RF, Conducted Disturbance Immunity	IEC 61000-4-6 10Vr.m.s, Criteria A		
	Voltage dips, Short Interruptions Immunity	IEC 61000-4-11 0%, 70%, Criteria B		





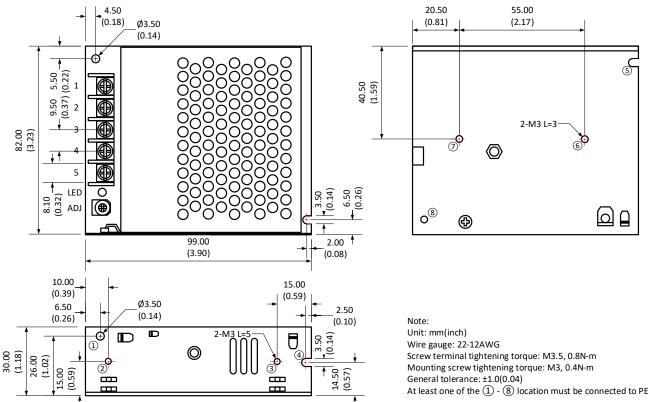




Dimensions



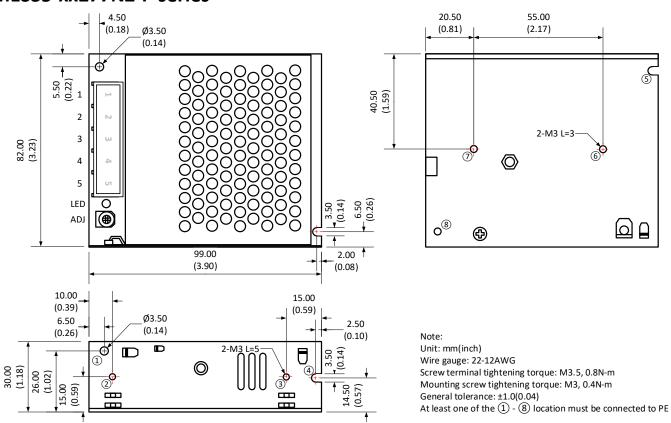
AMES35-xx277NZ and AMES35-xx277NZ-Q series





Single Pin Output Specifications			
Pin	Pin Function		
1	+V Input (L)		
2	-V Input (N)		
3 PE GND			
4	-V Output		
5 +V Output			
ADJ Voltage adj knob			

AMES35-xx277NZ-P series



Single Pin Output Specifications				
Pin	Pin Function			
1	+V Input (L)			
2	-V Input (N)			
3	PE GND			
4	-V Output			
5	+V Output			
ADJ Voltage adj knob				

NOTE: 1. Datasheets are updated as needed and as such, specifications are subject to change without notice. Once printed or downloaded, datasheets are no longer controlled by Aimtec; refer to www.aimtec.com for the most current product specifications. **2.** Product labels shown, including safety agency certifications on labels, may vary based on the date manufactured. **3.** Mechanical drawings and specifications are for reference only. **4.** All specifications are measured at an ambient temperature of 25°C, humidity<75%, nominal input voltage and at rated output load unless otherwise specified. **5.** Aimtec may not have conducted destructive testing or chemical analysis on all internal components and chemicals at the time of publishing this document. CAS numbers and other limited information are considered proprietary and may not be available for release. **6.** This product is not designed for use in critical life support systems, equipment used in hazardous environments, nuclear control systems or other such applications which necessitate specific safety and regulatory standards other the ones listed in this datasheet. **7.** Warranty is in accordance with Aimtec's standard Terms of Sale available at www.aimtec.com.